Franklin Electric

BATTERY ASSET MANAGEMENT



UNITE[™] is a sophisticated IoT database that features advanced data visualization tools for Franklin Electric handheld battery testers and battery monitoring systems. UNITE[™] provides centralized data storage for an entire network of battery plants, enabling remote analysis and reporting from a centralized location.

ENHANCED



HIGHLIGHTS & TECHNOLOGY

DATA VISUALIZATION

UNITE[™] presents detailed views of all key performance indicators for each plant, string, and individual battery within your network. Various battery attributes can be selected and compared among batteries within the string for quick visualization of performance trends.

Visualize your entire plant network geographically in a single map view. Visually confirm the status of all plants and quickly key in on those that may require attention or maintenance.

UNITE[™] provides a realtime diagnostic snapshot of all key battery heath indicators. Additionally, a historical timeline of all previous readings is displayed, allowing you to dive into any point in time to review details.





#≡≡

000 🗉







Quickly review the status of your entire network with green (normal), yellow (warning), and red (alarm) status indicators at the plant, string, and individual battery level. Each alarm or warning status provides a direct link to a list of events for quick targeting and diagnosis of the problem area.

At the individual battery level, UNITE[™] provides a realtime diagnostic snapshot of all key battery heath indicators. Additionally, a historical timeline of all previous readings is displayed, allowing you to dive into any point in time to review details.

When paired with a CELLTRON™ Advantage Digital Battery Tester, UNITE™ enables users to wirelessly pre-program and export plant and string details to the handheld tester, then upload battery test results to UNITE™ via Wifi before leaving the site. No cords, no apps, no return trips for undiscovered testing errors.

When paired with a CELLGUARD[™] Battery Monitoring System, UNITE[™] provides a graphical timeline view of every string discharge event, including duration, voltage, temperature, and current data for advanced performance analysis and NERC compliance reporting.

With a single click, a battery string report PDF is generated, including the latest battery data, a string overview table and graph, battery reference information, and battery threshold details.

DATA CENTERS

CRITICAL POWER

RANSMISSION/ TELECOMMUNICATIONS DISTRIBUTION

SPECIFICATIONS

General

Navigation Hierarchy

• Organization > Optional Hierarchy Entities > Plant > String > Battery

Franklin Electric

GRID SOLUTIONS

Hardware Compatibility

- CELLGUARD™ Wireless Battery Monitoring System (Gen 3)
- CELLTRON™ Advantage Digital Battery Testers
- CELLTRON™ Advantage Battery Testers

AVAILABLE DATA DISPLAYED

Organization Overview

- View all CELLGUARD[™] Wireless Battery Monitoring System and CELLTRON[™] Advantage Digital Battery Tester organizations
- Status: Green = Normal, Yellow = Warning, Red = Alarm
- View a map of each plant within the organization
- Manage each organization:
 - Add users
 - Add monitoring hardware and tester devices

Plant Map View

- View all plants geographically in a map view
- Click on each plant for direct access
- Status: Green = Normal, Yellow = Warning, Red = Alarm
- Plants located closely are clustered, zoom in to display individual plants

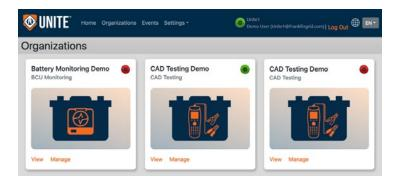
Security

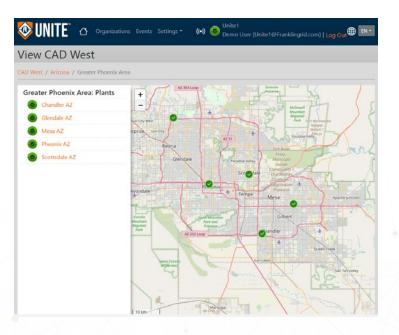
 Hosted on the Microsoft® Azure cloud, UNITE™ features state-of-the-art, multi-layered platform security and multifactor authentication user login

BATTERY ASSET MANAGEMENT

Device Compatibility

 Scales to fit any computer or connected device including smartphones, tablets, notebooks and workstations







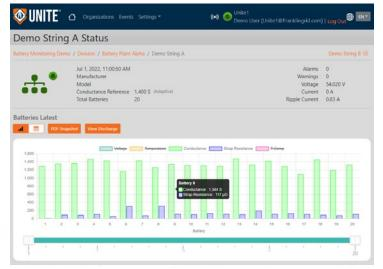
Plant Overview

- The present status of all strings, devices, and batteries within a plant can be viewed by selecting it from within the map view
- Status: Green = Normal, Yellow = Warning, Red = Alarm
- Warning or Alarm status provides a direct link to a list of events in the history
- The following latest measurements are displayed:
 - String (Voltage, Current & Ripple Current)
 - ELS Strand (Input State, Alarm State)
 - External Alarm Device (Alarm State)
 - External Analog Device (Value)
 - Ambient Temperatures Zone (Temperature)
 - Battery Voltage, Temperature, Conductance, Strap Resistance, Conductance Temperature-Compensated Percentage (T-Comp)

🕸 UN	IITE	Organiza			Settings	- (••) 🧕	Unite1 Demo User	(Unite1@Frank	lingrid.com) <mark>Log</mark>	Out Cut
Batter	y Plant	Alpha	a Sta	tus						
lattery Mon	itoring Demo	/ Division	/ Batte	ery Plar	nt Alpha					
	String	ті	mestam	Р		Voltage	Current	Ripple Cur	rent	
	Demo Strin	g A Ju	1, 2022	, 10:01	:29 AM	55.100 V	0 A	0.67 A		
•	Demo Strin	g B Ju	1, 2022	, 10:01	:29 AM	55.020 V	0 A	0.86 A		
	ELS Strand	Cha	nnel	Time	estamp		Input Ac	tive In Al	arm	
۵ 💿	ELS Strand 1	1 1		Jul 1,	. 2022, 10	01:38 AM	False	False		
	External Al	arm Devic	e	Char	nnel	Timestam	,	In Ala	rm	
o Ö	External Ala	rm Device	1	2		Jul 1, 2022,	10:01:38 AM	False		
	Temperatu	ire Zone	Conn	ected	Device	Channel	Timestam	р	Temperature	
💿 () 🔆	BCU A		BCU			A	Jul 1, 2022	, 10:01:38 AM	73 °F	
e ();	BCU B		BCU			В	Jul 1, 2022	, 10:01:38 AM	74 °F	
		Timestamp			Voltag	e Temp	erature C	onductance	Strap Resistance	T-Comp
Demo Strin		Jun 29, 202	246.00	014	13.749	V 70 *F		540 S (2.789)		94.96
		Jun 29, 202			13.749			429 S (2.594)		94 70
Demo Strin							-			
		Jun 29, 202	2, 2:46:01	PM	13.804	V 70 °F	Z,	455 S (2.667)		95 %
	Battery 2	Jun 29, 202	2, 2:46:01	PM	13.849	V 70 °F	2,	582 S (2,750)		97 %

String Overview

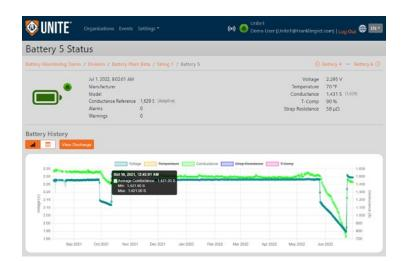
- The present status of a specific string can be viewed by selecting it from the list within the plant
- Status: Green = Normal, Yellow = Warning, Red = Alarm
- Warning or Alarm status provides a direct link to a list of events in the history
- Within the selected string graph, a view of specific data can be turned on or off including:
 - Voltage, Temperature, Conductance, Strap Resistance, Conductance Temperature-Compensated Percentage (T-Comp)
 - Hover over any data point for a detailed view
- The range of batteries displayed in the graph can be changed by sliding the upper and lower limits to the left or right





Battery Overview

- The present status of a specific battery can be viewed by selecting it from the list within the string
- Status: Green = Normal, Yellow = Warning, Red = Alarm
- Warning or Alarm status provides a direct link to a list of events in the history
- Within the selected battery graph, a view of specific data can be turned on or off including:
 - Voltage, Temperature, Conductance, Strap Resistance, Conductance Temperature-Compensated Percentage (T-Comp)
 - Hover over any data point for a detailed view




Discharge View

- The details of a discharge can be viewed by clicking "View Discharge" within a string
- Discharge status including start time, end time, start voltage, and end voltage can be viewed
- Within the selected string data discharge graph, the view of specific data can be turned on or off:
 - Voltage, Temperature, and Current
 - Hover over any data point for a detailed view
- All battery voltage within a discharge can be viewed graphically
 - Each battery voltage can be turned on or off individually or as a group
 - Hover over any data point for a detailed view









Events View

- View all events, active and inactive, within the organization
- Filter by event state, event severity, organization, or date
- Click through to an individual event to view/enter notes

Event Types

= Normal = Warning = Alarm

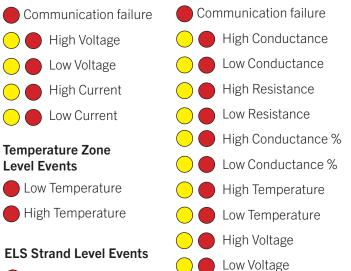
Plant Level Event Types

- Plant Is In Charge Mode
- Plant Is In Discharge Mode
- Firmware Upgrade Required for UNITE™ Connection

Battery Level Event Types

Plant Requires Validation

String Level Event Types



ELS Strand Active

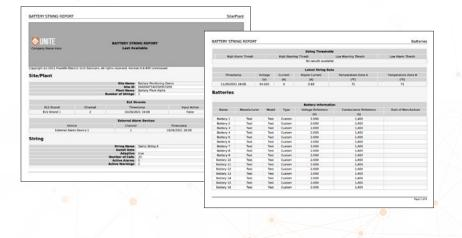
PDF Snapshot String Report

- String overview in both table and graph format
- Includes battery reference information and thresholds

vents							
vents							
Event State		Event Severity		Ev	ent Date		
Any	~	Any	~		07/07/2021	to 07/07/2022	5
Event Organization							
Any	~						
Submit Filterin Description	g and displaying timestamps usi	ng timezone: United States - New Y	brk		State	Occurred	
		ng timezone: United States - New Y TEST STATION B: ASSET 1	ork String 1	Battery 31	State Inactive	Occurred Jul 4, 2022, 2:5	2:09 AM
Description	Details			Battery 31 Battery 25			
Description High Conductance	Details Battery Monitoring Demo	TEST STATION B: ASSET 1	String 1		Inactive	Jul 4, 2022, 2:5	1:07 PM









CELLTRON™ Advantage Digital Battery Tester CAPABILITIES

Add a CELLTRON[™] Advantage Digital Battery Tester to the Organization

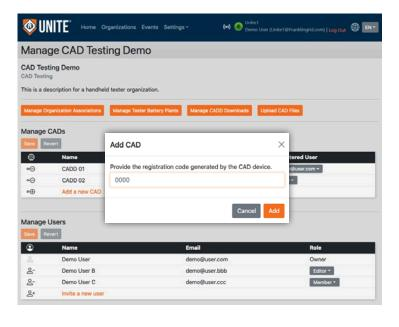
- Add a CAD by entering the registration code of the CAD device
- Invite a new user by generating a sharable invite link

Upload Hierarchy (optional)

• Import an auto hierarchy spreadsheet to carry over existing organizational structure of entities, plants, strings, batteries, and battery specifications

Manage Tester Battery Plants

- Add a plant
 - Enter the plant name and set the location
 - Enter battery specifications or use default specifications for new strings
 - Enter battery type, manufacturer, and model
 - Enter conductance reference and voltage reference
- Add strings
 - Enter string name, installation date, warranty date, enable or disable adaptive reference
 - Enter battery specifications or use default specifications for new strings
 - Enter thresholds
 - String voltage, battery voltage, temperature, conductance, strap resistance, temperature-compensated conductance
- Add batteries
 - Enter serial numbers, manufacturer dates, battery specifications (can be entered as a batch)



attery P	lant	ts			
	CAD	West Plants			
	CAI	D West		Opload H	interchy
	Entit	ies			
		Arizona		Configure	Delete
		California		Configure	Delete
		Colorado		Configure	Delete
		Idaho		Configure	Delete
		Montana		Configure	Delete
		Novada		Configure	Delete
	Plant	ts			
	0	Add Plant			

t Battery Plant			
CAD Testing Demo Plants / Edit	Plant		
CAD Testing Demo			
Edit Plant: Test Site			
Plant name	Test Site	Must be	1 - 40 characters long
Latitude	43.073051	Optional	-90.0 - 90.0
Longitude	-89.401230	Optional	, -180.0 - 180.0
Battery specifications	FEGrid / V2S1000	¥	Default spec for new Strings on the Plant
	Manage battery specification pro Apply selected specification to a		
Battery type	VLA - Flooded/Wet		
Conductance reference	1,000 S		
Voltage reference	2 V		



Manage CAD Battery Tester Downloads & Uploads

- When paired with a CELLTRON[™] Advantage Digital Battery Tester, UNITE[™] enables users to wirelessly pre-program and export plant and string details to the handheld tester, then upload battery test results to UNITE[™] via Wifi before leaving the site
- UNITE[™] is also compatible with legacy CELLTRON[™] Advantage Battery Testers
 - Enables manual upload of CDI and CDO files, for uploading plants / data from legacy CELLTRAQ or uploading measurements to existing UNITE plants.

CELLGUARD[™] WIRELESS BATTERY MONITORING SYSTEM CAPABILITIES

Add a new CELLGUARD[™] Base Control Unit (BCU) to the Organization

- Add a BCU by entering the BCU device ID, entering the MQTT password, and setting the location
- Invite a new user by generating a sharable invite link

lanage CAD	Testing Den	no CADD Dov	wnloads				
ick to Manage CAD Test	ing Demo						
and the second se							
tage a new download							
itage a new download	nload per page			Filter			
now 10 v staged down	nload per page ♦ Status	Last Updated	/ Downloaded	Filter	_	Action	
now 10 v staged down		 Last Updated Dec 29, 2021, 		10177	ADs	Action Download	Delete
	¢ Status		1:33:43 PM	🔻 Assign (ADs (1)		Delete

🚳 U	NITE [®] Home Org	anizations Events Settings -	(••) 🥥 Unite1 Demo User (U	inite1@Frankling	rid.com) Lo	g Out 🌐 EN 🔹
Mana	age Battery Mo	onitoring Demo				
Battery BCU Mon	Monitoring Demo			_		
This is a d	description for a battery r	Add BCU		×		
Manage	BCUs	Provide the Device ID of the BCU y	ou wish to add.			
	Revert	þo-0000-0000-0000-00				
0	Name	Choose an MQTT password for the	device. This password		Strings	Batteries
• (0)	Battery Plant Alph	should match the configured passw	ord for the broker on the	2	2	24
·0 ©	Battery Plant Beta	device. This can be changed later.		1	Ľ.	40
۹⊕	Add a new BCU	MQTT Password				
		Confirm Password				
Manage	Users					
Save	Revert		Cancel	bb		
٢	Name				Role	
2	Demo User	demo@u	ser.com	(Owner	
8-	Demo User A	demo@u	ser.aaa	1	Administra	tor *
_≙*	Invite a new user				6	
0	Status Date	Created Invite UF	2L			
Ξ	Active Dec	29, 2021, 1:37:39 PM CVHs2cY	9fssbn0uw			

Ordering Information

Model	Description
UNITE-Y	UNITE™ annual subscription for 1 device, unlimited users and plants
Note: Calculate the number	of credits needed by using the online calculator at

https://www.franklingrid.com/en/products/battery-testers/unite-asset-management-database/#order-info/