TYPES YBA, YBA-FX, YBAV-FX and YBA-A

BREAK-AWAY™ HYLUG™


Copper and Aluminum Compression Terminals

UL Listed 90° C, 600 Volts to 35 kV

The BREAK-AWAY[™] line of Copper and Aluminum HYLUG[™] terminals are designed to provide maximum field flexibility by allowing the installer (using the BREAK-AWAY feature) to easily convert two-hole terminals to one-hole terminals to suit the application.

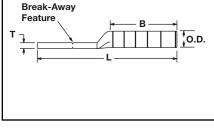
The BREAK-AWAY™ line of terminals encompasses a wide range of features that affords the installer the flexibility in meeting the requirements for challenging projects.





Features and Benefits

- BREAK-AWAY feature allows for field modification of the terminal from a two-hole design to a one-hole design and the terminal still retains its UL Listing and CSA Certification.
- Field modification of the terminal does not require specialized tooling or training.
- Stud size is 1/2" (12 mm²) on the first stud as well as the slotted second stud.
- Slotted second stud provides built in flexibility for the terminal to conform to various bus bar dimensions. With the slotted second stud, the terminal can be used on two-hole spacing ranging from 1.00" to 1.75" for 1/2" stud hole sizes and 0.63" to 1.00" for 1/4" stud hole size.



C-11

- Narrow tongue design allows for the terminal to fit into tight spaces.
- Accommodates a wide range of conductor combinations (AWG, Compact, DLO, Flex as well as Metric).
- The BREAK-AWAY™ line of terminals can be installed with standard BURNDY[®] tooling (example: PAT750XT-18V) and U-dies.
- Terminals are range taking when installed with Y644 tooling platforms.

			Dimensions						Installation Tooling (# of crimps)						
Catalog Number	Conductor Size	mm²	Stud Hole Spacing	Stud Hole Size	Tongue Width	в	т	L	Dieless	MD6, MD7, MD7-34R platforms OUR840**	Y500CTHS, PAT60018V, PATMD6 platform	Y35, Y39, Y750, *Y46, PAT750, *PAT46 platforms	Color Code	Die Index	
YBAV25FX14	1/0 Flex (275/24); 1/0 AWG	50	.63″ to 1.08″	1/4″ [6]	.73″	1.50″	.13″	3.69″	MY29 (MY29 platform	W25VT (4) X25RT (4) W25RT (4)	W25VT (4) X25RT (4) W25RT (4)	U25RT (2)	Pink	12 or 348	
YBAV26FX14	2/0 Flex (325/24); 2/0 AWG	70	.63″ to 1.08″	1/4″ [6]	.89″	1.50″	.13″	3.74″	tools can only be used on Code Conductor), PAT644- & Y644-	W26VT (4) X26RT (4) W26RT (4)	W26VT (4) X26RT (4) W26RT (4)	U26RT (2)	Black	13	
YBAV27FX14	3/0 Flex (450/24); 3/0 AWG	95	.63″ to 1.08″	1/4″ [6]	.87″	1.50″	.14″	3.78″	platforms (1) 4-POINT® Y81K, PAT81K, Y4PC PAT4PC- platforms (2)	W27VT (4) X27RT (4) W27RT (4)	W27VT (4) X27RT (4) W27RT (4)	U27RT (4)	Orange	14	
YBAV28FX	4/0 Flex (550/24); 4/0 AWG	120	1″ to 1.75″	1/2″ [12]	.94″	1.62″	.14″	5.24″		X28RT (6) W28RT (4) W28VT (4)	X28RT (6) W28RT (4) W28VT (4)	U28RT (2)	Purple	15	
YBA29	250 kcmil (Class A & B)	_	1″ to 1.75″	1/2″ [12]	.96″	1.62″	.16″	5.21″	PAT644 & Y644 platforms (1),	W29RT (4) W29VT (4)	W29RT (4) W29VT (4)	U29RT (2)	Yellow	16	
YBA31FX	250 kcmil (Class I, K & M)	150	1″ to 1.75″	1/2″ [12]	.96″	2.00″	.18″	5.68″	4-POINT® Y81K, Pat81K, Y4PC, Pat4PC	W30VT (4) W30RT (4)	W30VT (4) W30RT (4)	U30RT (4)	White	17 or 298	
YBA32FX	313.1 kcmil Flex (775/24)	185	1″ to 1.75″	1/2″ [12]	.96″	2.12″	.19″	5.85″	platforms (2) for YBA29, (3) for YBA31FX &	W31VT (4) W31RT (4)	W31VT (4) W31RT (4)	U31RT (4)	Red	18 or 324	
YBA34FX	373.7 kcmil Flex (775/24)	240	1″ to 1.75″	1/2″ [12]	.96″	2.25″	.23″	6.08″	YBA32FX, (4) for YBA34FX	W32VT (4) W32RT (4)	W34VT (6) W34RT (6)	U32RT (4)	Blue	19 or 470	

Copper Conductor

Y46 and PAT46 platforms require PUADP-1 adaptor to use

U dies.

** OUR840 can use X-style dies only.

BURNDY®

0.D.

Break-Away Feature

Т

TYPES YBA, YBA-FX, YBAV-FX and YBA-A

BREAK-AWAY™ HYLUG™ (Continued)

Copper and Aluminum Compression Terminals

UL Listed 90° C, 600 Volts to 35 kV




Copper Conductor (Continued)

			Dimensions						Installation Tooling (# of crimps)					
Catalog Number	Conductor Size	mm²	Stud Hole Spacing	Stud Hole Size	Tongue Width	В	т	L	Dieless	Y35, Y39, Y750, *Y46, PAT750, *PAT46 Platforms	Color Code	Die Index		
YBA36FX	440 kcmil Flex 444.4 kcmil	_	1″ to 1.75″	1/2″ [12]	1.47″	2.69″	.27″	6.59″		U34RT (4)	Brown	20 or		
YBA36FX58	-		1″ to 1.75″	5/8″ [16]	1.4/	2.09	.21	0.59	Y644, PAT644 (1), Y81K, PAT81K (2)			299		
YBA38FX	535.3 Flex (1325/24) 500 kcmil nom.	300	1″ to 1.75″	1/2″ [12]	1.62″	2.81″	.27″	6.76″		U38XRT (4)	Pink	L99		
YBA39	750 kcmil (Code Class AA, A & B)		1″ to 1.75″	1/2″ [12]	1.63″	2.88″	.27″	6.87″		U39RT (4)	Black	24		
YBA44FX	750 kcmil Flex (Class I);	500	1″ to 1.75″	1/2″ [12]	1.62″ 3.00″	.32″	7.14″		U44XRT (4)	Mallan.	1115			
YBA44FX58	777.7 Flex (1925/24)	500	1″ to 1.75″	5/8″ [16]						Yellow	L115			

* Y46 and PAT46 platforms require PUADP-1 adaptor to use

U dies.



TYPES YBA, YBA-FX, YBAV-FX and YBA-A

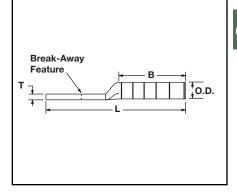
BREAK-AWAY™ HYLUG™ (Continued)

Copper and Aluminum Compression Terminals

UL Listed 90° C, 600 Volts to 35 kV



Aluminum Conductor



		Dimensions						Installation Tooling (# of crimps)						
Catalog Number	Conductor Size (Concentric and Compact)	Stud Hole Spacing	Stud Hole Size [mm]	Tongue Width	В	т	L	Dieless	MD6, MD7, MD7-34R platforms OUR840**	Y500CTHS, PAT60018V, PATMD6 platform	Y35, Y39, Y750, *Y46, PAT750, *PAT46 platforms	Color Code	Die Index	
YBA25A	1/0	1" to 1.75"	1/2″ [12]	1.03″	1.05″	.17″	4.59″	MY29 (MY29 platform tools can only be used	W241 (2) X241 (4)	W241 (2)	U25ART (1)	Tan	296	
YBA26A	2/0	1″ to 1.75″	1/2″ [12]	1.03″	1.17″	.20″	4.78″	on Code Conductor), PAT644 & Y644	_	_	U26ART (2)	Olive	297	
YBA27A	3/0	1″ to 1.75″	1/2″ [12]	1.04″	1.31″	.26″	5.02″	platforms (1), 4-POINT®	-		U27ART (2)	Ruby	467	
YBA28A	4/0	1″ to 1.75″	1/2″ [12]	1.17″	1.39″	.30″	5.19″	Y81K, PAT81K. Y4PC, PAT4PC platforms (2)	W660 (4) X660 (8)	W660 (4)	U28ART (2)	White	298	
YBA29A	250 kcmil	1″ to 1.75″	1/2″ [12]	1.26″	1.45″	.33″	5.28″	PAT644 & Y644 platforms (1)	_	_	U29ART (2)	Red	324	
YBA30A	300 kcmil	1″ to 1.75″	1/2″ [12]	1.38″	1.53″	.36″	5.64″	4-POINT® Y81K, PAT81K, Y4PC, PAT4PC platforms (2)	_	—	U30ART (2)	Blue	470	
YBA31A	350 kcmil	1″ to 1.75″	1/2″ [12]	1.52″	1.85″	.39″	6.07″		_	_	U31ART (2)	Brown	299	
YBA32A	400 kcmil	1″ to 1.75″	1/2″ [12]	1.62″	2.26″	.43″	6.16″	PAT644 & Y644 platforms (1),	_	_	U32ART (4)	Green	472	
YBA34A	500 kcmil	1″ to 1.75″	1/2″ [12]	1.62″	2.34″	.46″	.46″ 6.80″	4-POINT® Y81K, PAT81K, Y4PC,	_	_	U34ART (4)	Pink	300	
YBA36A	600 kcmil	1″ to 1.75″	1/2″ [12]	1.31″	2.47″	.52″	7.09″	PAT4PC platforms (4)	_	_	U36ART (4)	Black	473	
YBA39A	700 & 750 kcmil	1″ to 1.75″	1/2″ [12]	1.62″	2.46″	.43″	7.07″		_	_	U39ART-2 (2)	Yellow	936	
YBA44A	1000 kcmil	1″ to 1.75″	1/2″ [12]	1.65″	2.74″	.55″	7.76″	Y644MBH (1)	_	_	P44ART† (4)	Brown	302	

† Can only be crimped with PAT46 or Y46 platform tools

using the P44ART die.

Y46 and PAT46 platforms require PUADP-1 adaptor to use

U dies ** OUR840 can use X-style dies only.

