ine Butthalie Berd

CAT 6 Modular Plug



Supports CAT 6

D

Unique 3 pcs design provides for easy install and optimal performance

JIL ®

- Crimps with a standard RJ45 crimp die
- **50 micron gold contacts**
- **8** position, 8 contact
- Suitable for solid or stranded conductors




IDEAL CAT 6, RJ45 modular plugs support CAT 6 installations, meeting the TIA/EIA-568-B.2 requirements for NEXT (Near End Cross Talk) and Return Loss. The unique 3 piece design features wire management components to maintain the cable integrity, helping to ensure optimal performance. Plugs include a conductor liner, allowing conductors to be ordered, and held in position for insertion into the plug body, helping to reduce failures. Plugs are crimped using standard RJ45 crimp nests, allowing existing installation tools to be used. High impact nylon, one piece plug body provides durability for repeated insertions.

Part No.	Description
85-366	CAT 6 Modular Plugs - 25 pcs





STEP 1 Strip and remove 4" of jacket.




STEP 2 Trim cable cross member.



STEP 5 Slide into liner.




STEP 6 Trim.



STEP 3 Slide sled over pairs.



STEP 7 Slide assembly into plug body.



STEP 4 Untwist and order pairs.



STEP 8 Crimp.